


# **Felt Pads**

Felt Pads




### INTRODUCTION

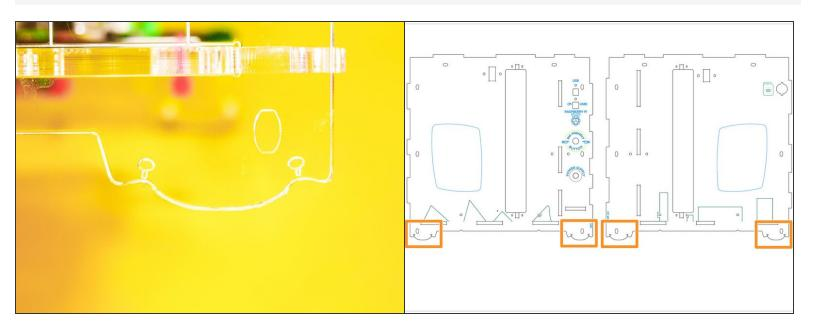
Not the guide you are looking for?

Go back to the <u>► Makers Kit Build Flow.</u>


#### Step 1 — Felt Pads




#### Step 2




#### Step 3



#### Step 4



#### Step 5



• Make sure the zip tie heads are on the **inside**.

#### Step 6 — Looking good!



 These felt pads will make your JellyBOX feel like it rests on a pillow of, well, felt.

## What's Next?

Get back to the <u>**Makers Kit Build Flow</u>** and continue with the next guide.</u>