

4 Install the Y Linear Bearings (heated)

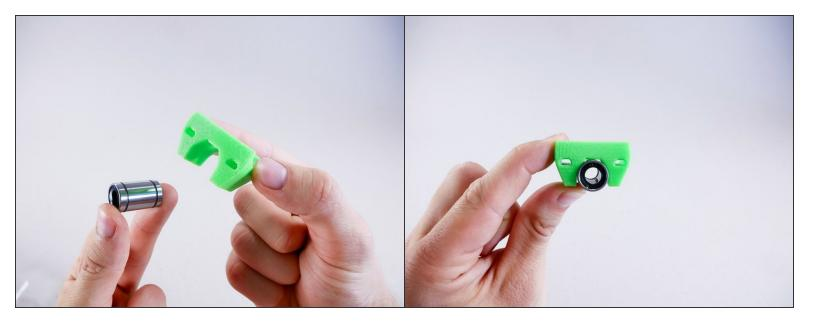


INTRODUCTION


Not the guide you are looking for?

Go back to the <u>► Makers Kit Build Flow.</u>


Step 1 — 4 Install the Y Linear Bearings (heated)




Step 2




Step 3




Step 4



Step 5



Step 6 — Looking good!



What's Next?

Get back to the <u>**Makers Kit Build Flow</u>** and continue with the next guide.</u>